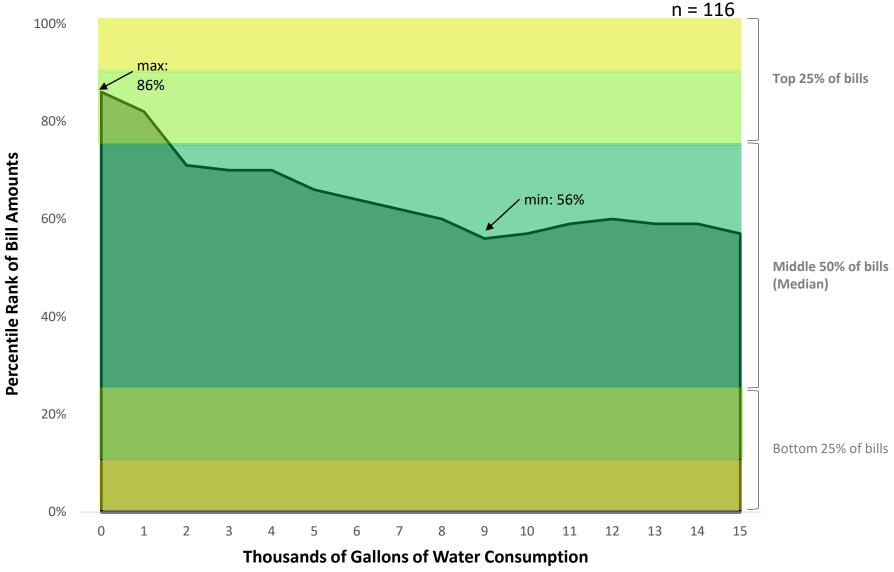
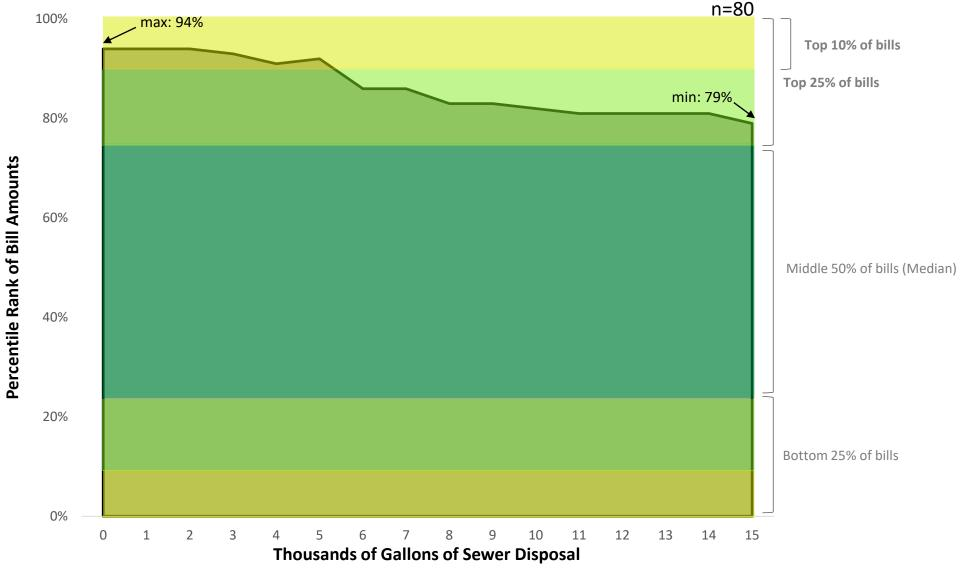
South Granville Water & Sewer Authority's **Water Bills** in Relation to Other Utilities with between 3,000-10,000 accounts



2018 Rates data from Environmental Finance Center at the University of North Carolina, Chapel Hill

Annalee Harkins, Data Specialist & Project Manager | aharkins@sog.unc.edu
Helen Drotor, Rates Specialist | hmdrotor@sog.unc.edu
919.843.4958 | NC Rates Dashboard

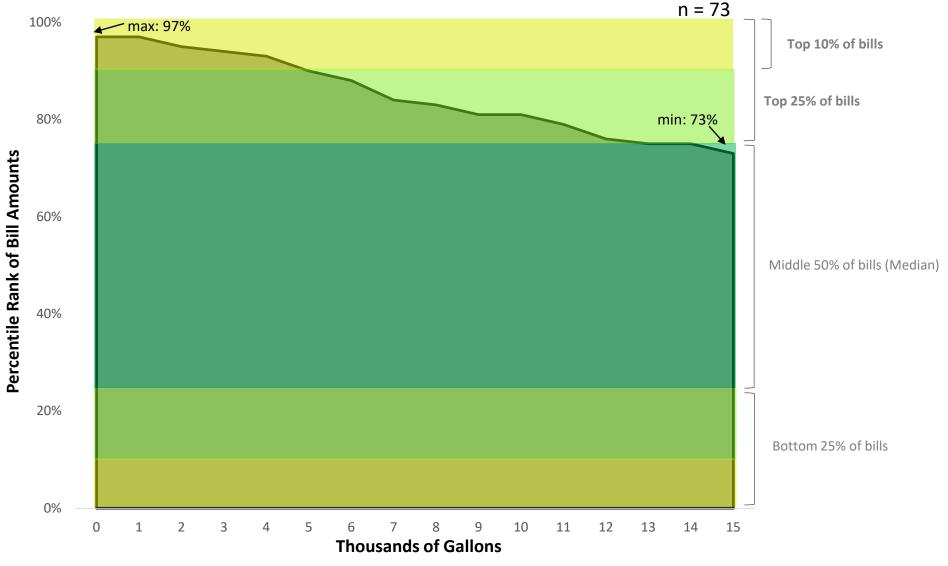
South Granville Water & Sewer Authority's **Sewer Bills** in Relation to Other Utilities with between 3,000-10,000 accounts



2018 Rates data from Environmental Finance Center at the University of North Carolina, Chapel Hill

Annalee Harkins, Data Specialist & Project Manager | aharkins@sog.unc.edu
Helen Drotor, Rates Specialist | hmdrotor@sog.unc.edu
919.843.4958 | NC Rates Dashboard

South Granville Water & Sewer Authority's **Water & Sewer Combined Bill** in Relation to Other Utilities with between 3,000-10,000 accounts



2018 Rates data from Environmental Finance Center at the University of North Carolina, Chapel Hill

Annalee Harkins, Data Specialist & Project Manager | aharkins@sog.unc.edu
Helen Drotor, Rates Specialist | hmdrotor@sog.unc.edu
919.843.4958 | NC Rates Dashboard